

MARKETING MATERIAL

UBAM - EM RESPONSIBLE CORPORATE BOND

Class AHC EUR (capitalisation share)

Factsheet | February 2024

FUND CHARACTERISTICS

Legal form	UBAM is a Luxembourg SICAV (UCITS, Part I of the Luxembourg law of 17/12/2010)
Fund domicile	LUXEMBOURG
SFDR Classification	Art. 8
Currency	EUR
NAV	87.69
Volatility	6.62%
Tracking error	1.55%
Duration	4.33
YTW *	7.02 %
Fund's AUM	USD 75.15 mio
Track record since	08 June 2020
Minimum investment	-
Subscription	Daily
Redemption	Daily
Management fee	1.30 %
Number of holdings	82
ISIN	LU1668157545
Telekurs	37819377
Bloomberg ticker	UBSCBAE LX
Index	JPM CEMBI Diversified - RI - H - EUR - Composite

The benchmark is for information purposes only. The investment objective does not aim at replicating the benchmark.

(*)Yield-to-worst in the base currency. Weighted average methodology

SPECIFIC RISKS

Counterparty risk, credit risk, currency risk, Emerging countries risk, ESG and Sustainability risk, liquidity risk Further information on the fund's potential risks can be found in the prospectus or in the Key Investor Information Documents or Key Information Documents available on www.ubp.com. Any capital invested may be at risk and investors may not get back some or all of their original capital

	Fund	Index
ESG Quality Score	6.14	5.31
Environmental	5.42	4.95
Social	5.37	5.15
Governance	4.72	4.42
Weighted Average Carbon Intensity*	322.73	561.53

Source: @2022 MSCI ESG Research LLC - Reproduced by permission. The MSCI methodology, used to calculate the ESG quality score, was changed in April 2019. "(tons C02e/\$M Sales) - corporate issuers **(tons C02e/\$M GDP Nominal) - sovereign issuers



ABOUT THE FUND

The Fund seeks to grow your capital and generate income primarily by investing in bonds whose issuer is a company domiciled in emerging countries, has an underlying instrument directly or indirectly linked to emerging countries or is a company whose risks are directly or indirectly linked to emerging countries.

On an ancillary basis, the Fund may be invested inter alia in bonds issued or guaranteed by sovereign issuers from emerging countries.

It is an actively managed, well diversified portfolio made up of relatively high-quality bonds with a minimum BB ESG rating without Red controversy flag (MSCI ESG Research). ESG rating relates to companies meeting environmental, social and corporate governance criteria

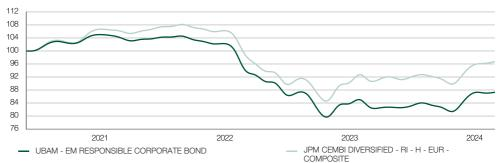
The Fund will mainly invest in the currencies of OECD countries. The foreign exchange risk against US Dollars will be largely hedaed.

The Fund may invest up to:

- 100% of its net assets in Emerging markets,

- 20% of its net assets in Contingent Convertible capital bonds (CoCos).

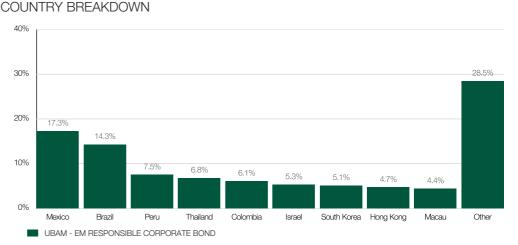
PERFORMANCE EVOLUTION EUR (NET OF FEES)



Performance over 10 years or since inception. Source of data: UBP. Exchange rate fluctuations can have a positive or a negative impact on performance. Past performance is not a reliable indicator of future results. The value of investments can fall as well as rise.

R (NET O	F FEES)					
February 2024	YTD	2023	2022	2021	2020	
0.26 %	0.16 %	4.03 %	-18.07 %	-2.64 %	5.03 %	
0.54 %	1.00 %	6.11 %	-15.07 %	-0.42 %	6.68 %	
3 months	6 months	1 year	3 years	5 years	10 Years	Since inception
3.30 %	4.83 %	5.49 %	-16.19 %			-12.70 %
3.94 %	4.97 %	6.44 %	-8.92 %			-3.19 %
	February 2024 0.26 % 0.54 % 3 months 3.30 %	2024 FTD 0.26 % 0.16 % 0.54 % 1.00 % 3 months 6 months 3.30 % 4.83 %	February 2024 YTD 2023 0.26 % 0.16 % 4.03 % 0.54 % 1.00 % 6.11 % 3 months 6 months 1 year 3.30 % 4.83 % 5.49 %	February 2024 YTD 2023 2022 0.26 % 0.16 % 4.03 % -18.07 % 0.54 % 1.00 % 6.11 % -15.07 % 3 months 6 months 1 year 3 years 3.30 % 4.83 % 5.49 % -16.19 %	February 2024 YTD 2023 2022 2021 0.26 % 0.16 % 4.03 % -18.07 % -2.64 % 0.54 % 1.00 % 6.11 % -15.07 % -0.42 % 3 months 6 months 1 year 3 years 5 years 3.30 % 4.83 % 5.49 % -16.19 % -	February 2024 YTD 2023 2022 2021 2020 0.26 % 0.16 % 4.03 % -18.07 % -2.64 % 5.03 % 0.54 % 1.00 % 6.11 % -15.07 % -0.42 % 6.68 % 3 months 6 months 1 year 3 years 5 years 10 Years 3.30 % 4.83 % 5.49 % -16.19 % - -

Since launch. Source of data: UBP. Exchange rate fluctuations can have a positive or a negative impact on performance. Past performance is not a reliable indicator of future results. The value of investments can fall as well as rise. Past performance figures are stated in the currency of the share class and calculated with dividends reinvested; they are free of ongoing charges. The calculation does not take into account sales commissions and other fees, taxes and applicable costs to be paid by the investor. For example, with an investment of EUR 100, the actual investment would amount to EUR 99 in the case of an entrance fee of 1%. At investor level, additional costs may also be incurred (e. g. front-end load or custody fee charged by the financial intermediary).



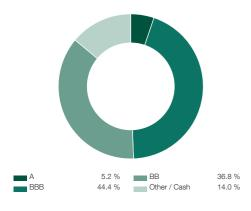
Please see important information at the end of this document. / Source of the data: UBF

UBP PRODUCT INFORMATION | UBPFUNDS@UBP.CH | 96-98 RUE DU RHÔNE | CH-1211 GENEVA 1 | WWW.UBP.COM

UBAM - EM RESPONSIBLE CORPORATE BOND

Source of data: UBF

RATING ALLOCATION



MAIN HOLDINGS			
Asset	Coupon	Maturity	Fund weight
BANCO MERCANTIL DEL NORTE SA NC10	6.6%	31.12.2079	2.5%
NETWORK 121 LTD	5.7%	31.12.2079	2.3%
BANGKOK BANK PUBLIC CO LTD (HONG K	3.7%	25.09.2034	2.1%
BANK LEUMI LE ISRAEL BM	7.1%	18.07.2033	2.1%
COCA-COLA ICECEK AS	4.5%	20.01.2029	2.1%
CSN RESOURCES SA	8.9%	05.12.2030	2.1%
ORAZUL ENERGY EGENOR S. EN C. POR	5.6%	28.04.2027	2.1%
KLABIN AUSTRIA GMBH	5.8%	03.04.2029	2.0%
CEMEX SAB DE CV	9.1%	31.12.2079	2.0%
CIBANCO SA IBM/PLA ADMIN INDU S DE	5.0%	18.07.2029	2.0%
			Source of data: UBP

PORTFOLIO COMPOSITION MONTHLY EVOLUTION

	February	January	December	November	October
Weight of the top ten holdings	21.19 %	21.61 %	23.99 %	24.58 %	22.49 %
Number of holdings	82	80	68	66	71

Source of data: UBP

ADMINISTRATION

Management Company

UBP Asset Management (Europe) S.A., 287-289, route d'Arlon, L-1150 Luxembourg

General distributor, Swiss representative and Swiss paying agent

Union Bancaire Privée, UBP SA, 96-98 rue du Rhône, CH-1211 Geneva 1

Administrative agent, registrar and transfer agent

CACEIS Bank Luxembourg Branch, 5, allée Scheffer, L-2520 Luxembourg

Custodian bank

BNP Paribas S.A. Luxembourg Branch 60 avenue J.F. Kennedy, L-1855 Luxembourg

Auditor Deloitte Audit S.à.r.l, 20 Boulevard de Kockelscheuer, L-1821 Luxemboura

Legal form

UBAM is a Luxembourg SICAV (UCITS, Part I of the Luxembourg law of 17/12/2010)

REGISTRATION AND DOCUMENTATION

Countries where Distribution is Authorised

Depending on the country, certain share classes may or may not be registered for public distribution. The registered share classes are recorded in a Key Investor Information Document (KIID). Investors are invited to inform themselves about the registered share classes or to request copies of the relevant KIIDs from the fund's headquarters, the general distributor (Union Bancaire Privée, UBP SA, Geneva), or from the local representative for their country.

Registered Office	UBP Asset Management (Europe) S.A., 287-289, route d'Arlon, L-1150 Luxembourg
Representatives	
Austria	Erste Bank der Österreichischen Sparkassen AG, 21 Graben, A-1010 Wien
Belgium	Caceis Belgium Fund Administration Service & Technology Network Belgium, Avenue du Port 86 C, b320, B-1000 Bruxelles
France	Caceis Bank, 1-3, Place Valhubert, F-75206 Paris Cedex 13
Italy	State Street Bank S.p.A., con sede legale in Via Ferrante Aporti, 10, 20125 Milano Allfunds Bank S.A., via Santa Margherita 7, 20121 Milano BNP Paribas Securities Services, Succursale di Milano, con sede in Milano, Piazza Lina Bo Bardi 3, 20124 Milano
Portugal	BEST - Banco Electronico de Serviço Total S.A., Praça Marquês de Pompal, no. 3 - 3° 1250 - 161 Lisboa
Singapore	Union Bancaire Privée, UBP SA, Singapore branch, Level 38, One Raffles Quay, North Tower, Singapore 048583
Spain	Allfunds Banks S.a., 57 Nuria, E-28034 Madrid UBP Gestion Institutional S.A., Avenida Diagonal 520 2°, 2a-B, E-08006 Barcelona
Sweden	Skandinaviska Enskilda Banken AB (PUBL) ("SEB"), 106 40 Stockholm
Switzerland	Union Bancaire Privée, UBP SA, 96-98 rue du Rhône, CH-1211 Genève 1
United Kingdom	Union Bancaire Privée, 26-37 Seymour Mews, London, W1H 6BN
OTHER COUNTRIES	Countries where distribution is authorised : Chile, Finland, Netherlands

GLOSSARY

Benchmark

Index used as basis for measuring the performance of an investment fund. Also called reference index or comparison index.

Derivatives

Derivatives are financial instruments whose prices depend on the price movements in a Derivatives are intaricial instruments whose prices depend on the price movements in a reference variable, known as the underlying. Underlying assets may be shares, equity indices, government bonds, currencies, interest rates, commodities like wheat and gold, or also swaps. Derivative financial instruments may be unconditional forward transactions or they may be options. They are traded either on futures and options exchanges on standardised terms, or over-the-counter (OTC) on freely negotiated terms. Changes in the price of the underlying lead in certain situations to considerably higher price fluctuations in the derivative. Derivatives can be used to hedge against financial risks, to appear late on price obspace (trading) or to take advantage of arise difference between to speculate on price changes (trading) or to take advantage of price differences between markets (arbitrage).

Duration

Duration is the average time to payout. This key figure is used to measure the influence of interest rate movements on the price of a bond or bond fund. Duration is defined in years (e. g. 3-year duration means that the value of a bond would increase by 3% if interest rates fall by 1% and vice versa).

High-vield bond

Bonds with high interest rates and high risk exposure. The issuers of such securities are often companies with a low credit rating.

High-yield fund

A fund for high-vield bonds (i.e. bonds with low credit ratings).

Investment grade

A rating provides information about the creditworthiness of a debtor. The higher the rating, the less likely the debtor is to default. A distinction is made between high-quality (investment grade) and speculative bonds (high-yield or junk bonds). For investment-grade bonds, Standard & Poor's issues ratings from AAA to BBB, while Moody's ratings range from Aaa to Baa.

Credit default swap (CDS) A credit default swap (CDS) is a kind of insurance against the risk of credit default. Upon conclusion of a credit default swap agreement, the protection seller pledges himself to pay compensation to the protection buyer if a specified credit event occurs (eg default or late payment). In return, the protection seller receives a premium. The amount of the CDS premium depends primarily on the creditworthiness of the reference debtor, the definition of the ordet the unst tend the matrix of the contract definition of the credit event and the maturity of the contract.

Volatility

Volatility is a statistical measure of the dispersion of returns for a given security or market index. In most cases the higher the volatility the riskier the security. Computed over the last 10 years or since inception.

Tracking error

The tracking error measures how close security or portfolio returns are to benchmark returns over time. The TE can be viewed as an indicator of how actively a fund is managed and its corresponding risk level. Computed over the last 10 years or since inception.

THIS IS A MARKETING DOCUMENT. It reflects the opinion of Union Bancaire Privée, UBP SA or any entity of the UBP Group (hereinafter "UBP") as of the date of issue. It is not intended for distribution, publication, or use in any jurisdiction where such distribution, publication, or use would be unlawful, nor is it directed at any person or entity at which it would be unlawful to direct such a document.

This document has been made on a best-effort basis, is furnished for information purposes only and does not constitute an offer or a recommendation to purchase or sell any security, unless otherwise provided for in the present disclaimer. The opinions herein do not take into account individual investors' circumstances, objectives, or needs. Each investor must make his own

Please see important information at the end of this document. / Source of the data: UBP UBP PRODUCT INFORMATION | UBPFUNDS@UBP.CH | 96-98 RUE DU RHÔNE | CH-1211 GENEVA 1 | WWW.UBP.COM

UBAM - EM RESPONSIBLE CORPORATE BOND

independent decisions regarding any securities or financial instruments mentioned herein. Before entering into any transaction, each investor is urged to consider the suitability of the transaction in relation to his particular circumstances and to independently review, with professional advisors as necessary, the specific risks incurred, in particular at financial, regulatory and tax levels. The information and analysis contained herein has been based on sources believed to be reliable. However, UBP does not guarantee its timeliness, accuracy, or completeness, nor does it accept any liability for any loss or damage resulting from its use. All information and opinions are subject to change without notice. **PAST PERFORMANCE IS NO GUARANTEE OF CURRENT OR FUTURE RETURNS.** This document has not been produced by UBP's financial analysts and is not to be considered as financial research. The investments mentioned herein may be subject to risks that are difficult to quantify and to integrate into the valuation of investments.

The present document constitutes neither an offer or a solicitation to subscribe for shares in the fund(s) or sub-fund(s) mentioned, in any jurisdiction where such an offer or solicitation would not be authorised, or to any person to whom it would be unlawful to make such an offer or solicitation. It does not replace the prospectus or any other legal documents that can be obtained free of charge from the registered office of the funds. Any subscriptions not based on the fund's latest prospectus, KIID or annual or semi-annual reports shall not be acceptable. This document is confidential and intended only for the use of the arrow there it were delivered. This document is confidential and intended only for the use of the

person to whom it was delivered. This document may not be reproduced (in whole or in part) or delivered to any other person without the prior written approval of UBP. The Swiss representative and paying agent is Union Bancaire Privée, UBP SA, 96-98, rue du Rhône, P.O. Box 1320, 1211 Geneva 1, Switzerland (UBP). The prospectus, articles of association, KIID and annual and semi-annual reports may be obtained free of charge from UBP as well as from UBP Asset Management (Europe) SA, 287-289 route d'Arlon, 1150 Luxembourg, Grand

In Switzerland, UBP is authorised and regulated by the Swiss Financial Market Supervisory Authority (FINMA); in the United Kingdom, it is authorised by the Prudential Regulation Authority (PRA) and regulated by the Financial Conduct Authority (FCA).